



your NATURAL choice

NATURAL STONE PRODUCTS



www.K2STONE.com

INSPIRATION GALLERY
















BENEFITS OF REAL THIN STONE

- I. Uncompromising beauty
- 2. Unmatched by imitation
- 3. Does not fade
- 4. Safe to pressure wash
- 5. All natural, eco-friendly
- 6. Ideal for Interior and Exterior
- 7. No efflorescence
- 8. LEED and Built Green points
- 9. Adds value to your property
- 10. No Volatile Organic Compounds (VOC's)

WHAT IS THIN STONE?

K2's thin stone is real stone, cut to approximately 1" thick, making it light enough to be installed as an adhered veneer. It offers ease of application without losing the uncompromising beauty and durability of natural stone. It does not require special mechanical fastening or foundations. Due to its size and weight, both transportation and installation costs are less than full thickness masonry. All of K2 Stone's thin veneers are offered with matching corners.



Genuine Stone





STONE VENEER AS IT IS APPLIED







OCEAN MIST LEDGESTONE



OCEAN PEARL NATURAL LEDGESTONE







BLACK PEARL LEDGESTONE









BLACK PEARL MICRO LEDGE



SPRING VALLEY LEDGESTONE



CROWN ISLE GRANITE







2" PACIFIC ASHLAR



4" PACIFIC ASHLAR






6" PACIFIC ASHLAR



8" PACIFIC ASHLAR

Please Note: The swatches shown above have some cut ends; Pacific Ashlar is packaged with random uncut ends.





2" AND 4" COURSED PACIFIC ASHLAR



RANDOM PITCHED PACIFIC ASHLAR

Please Note: The Random Pitched Pacific Ashlar has been pitched by the mason during installation.
















FULL RANGE ASHLAR

Full Range Ashlar is available in 2", 3" and 4" face heights.





Ocean Pearl Planking is available in 3" and 6" face heights.



K2 STONE



ARBUTUS FIELDSTONE - TIGHT FIT



ARBUTUS FIELDSTONE - MORTAR JOINT



ARBUTUS / NATURAL BLEND - TIGHT FIT







TOFINO SKY FIELDSTONE - TIGHT FIT



TOFINO SKY FIELDSTONE - MORTAR JOINT



CARMANAH COBBLE - MORTAR JOINT



KETTLE VALLEY STONE PROFILES





COUNTRY COTTAGE LEDGESTONE



COUNTRY COTTAGE URBAN LEDGE



COUNTRY COTTAGE RANDOM



KV GRANITE LEDGESTONE



KV GRANITE URBAN LEDGE



KV GRANITE RANDOM





KETTLE VALLEY STONE PROFILES



SHADOW RIDGE LEDGESTONE



SHADOW RIDGE URBAN LEDGE







MIDNIGHT RAIN LEDGESTONE



WALNUT CREEK LEDGESTONE







K2 STONE

CUSTOM CUTS, FINISHING & POST CAPPING



OCEAN PEARL SAWN TOP CAPPING

- Ocean Pearl Slate
- 3, 4, 6, 8" standard sizes
- Sawn top and bottom
- 2" thick
- Flamed front edge
- Available in custom sizes

OCEAN PEARL SPLIT TOP CAPPING

- Ocean Pearl Slate
- 3, 4, 6, 8" standard sizes
- Split top
- Thickness varies: 13/4" 21/4"
- Flamed front edge
- Available in custom sizes

NEWCASTLE CAPPING

- Sandstone
- 3, 4, 6, 8" standard sizes
- Sawn top and bottom
- 2" thick
- Flamed front edge
- Available in custom sizes

CROWN ISLE CAPPING

- Salt & Pepper Granite
- 3, 4, 6, 8" standard sizes
- Sawn top and bottom
- 2" thick
- Flamed front edge
- Available in custom sizes

All of our capping products are available in Wall Caps, Solid Post Caps, 4 Piece Mitered Post Caps, Wainscot Sills, Window Sills, Stair Treads, Pool Coping & Custom Cut Dimensional Capping.

K2 STONE CAPPING PRODUCTS



OCEAN PEARL SPLIT TOP MITERED POST CAP



OCEAN PEARL SAWN TOP MITERED POST CAP



OCEAN PEARL SPLIT TOP WAINSCOT SILL



OCEAN PEARL SAWN TOP WAINSCOT SILL



NEWCASTLE MITERED POST CAP



NEWCASTLE WAINSCOT SILL

STONE

HEARTHS & MANTELS

FINISHING OPTIONS

Available with a cut / split / natural / flamed / bush hammered / honed / or polished surface in solid slab pieces. Custom hearths and mantels can be cut from Ocean Pearl Slate, Newcastle Sandstone or Crown Isle Granite, minimum 2" thick, and up to 9' long! Nothing finishes a fireplace like a solid stone hearth.



OCEAN PEARL FLAMED FINISH



OCEAN PEARL NATURALIZED FINISH



OCEAN PEARL SAWN FINISH



K2 STONE CUSTOM PRODUCTS



NEWCASTLE SAWN FINISH



CROWN ISLE SAWN FINISH





CUT FRONT EDGE



FLAMED FRONT EDGE



LANDSCAPING PRODUCTS



OCEAN PEARL DIMENSIONAL TILE

FLAGSTONE

Ocean Pearl slate flagstone is available in multiple thicknesses and size configurations. It can be installed in either a sand or mortar bed, depending on the application and desired appearance. Flagstone makes an excellent ground cover.



OCEAN PEARL FLAGSTONE

DIMENSIONAL TILE

Available in 12"x12", 12"x24" and custom cut sizes. Our slate tile products can be applied on both interior and exterior wall or flooring surfaces. Typical application types include kitchen flooring, kitchen back splashes, bathroom flooring, bathroom showers, interior feature walls, exterior walls, patio hardscapes, pool surrounds, walkways and interior flooring. Quarried and cut within North America, our new Ocean Pearl slate tiles offer a unique luxury finish hand crafted from our signature Ocean Pearl stone.



SEALED OCEAN PEARL DIMENSIONAL TILE

INDUSTRY TERMS:

"Stand up Flagstone" - Large format flagstone often called "Select" which must be shipped standing up because pieces are often too large to lay down on a pallet without protruding past the edges. "Patio" or "Lay down" flagstone is small enough to fit on a pallet.



OCEAN PEARL COBBLES

OCEAN PEARL COBBLES


Available in 8"x8," 6"x8" and 4"x8" dimensions, Ocean Pearl full bed cobbles can be sand-set to recreate an old world look. They are offered in two thicknesses, 2 1/2" for sand-set applications and I" thick for mortared applications. These are among the most beautiful and durable pavers anywhere.











K2 STONE

866.722.2420



www.K2STONE.com

