


your NATURAL choice



NATURAL STONE PRODUCTS

www.K2STONE.com

### INSPIRATION GALLERY



ARBUTUS FIELDSTONE



SHADOW RIDGE RANDOM



NATURAL / ARBUTUS BLEND



COURSED FULL RANGE ASHLAR



BLACK PEARL LEDGESTONE



### WHAT IS THIN STONE?

K2's thin stone is real stone, cut to approximately 1" thick, making it light enough to be installed as an adhered veneer. It offers ease of application without losing the uncompromising beauty and durability of natural stone. It does not require special mechanical fastening or foundations. Due to its size and weight, both transportation and installation costs are less than full thickness masonry. All of K2 Stone's thin veneers are offered with matching corners.





# BENEFITS OF REAL THIN STONE

- I. Uncompromising beauty
- 2. Unmatched by imitation
- 3. Does not fade
- 4. Safe to pressure wash
- 5. All natural, eco-friendly
- 6. Ideal for Interior and Exterior
- 7. No efflorescence
- 8. LEED and Built Green points
- 9. Adds value to your property
- 10. No Volatile Organic Compounds (VOC's)



STONE VENEER AS IT IS APPLIED



NATURAL LEDGESTONE



OCEAN MIST LEDGESTONE



OCEAN MIST LEDGESTONE



NATURAL LEDGESTONE



BLACK PEARL LEDGESTONE





NATURAL LEDGESTONE



BLACK PEARL MICRO LEDGE



BLACK PEARL MICRO LEDGE



BLACK PEARL MICRO LEDGE



SPRING VALLEY LEDGESTONE











CROWN ISLE GRANITE



866.722.2420 | K2STONE.COM



2", 4", 6" AND 8" COURSED PACIFIC ASHLAR



4" PACIFIC ASHLAR



2" PACIFIC ASHLAR




8" PACIFIC ASHLAR



6" PACIFIC ASHLAR

Please Note: The swatches shown above have some cut ends; Pacific Ashlar is packaged with random uncut ends.

8 | K2 STONE VENEER PROFILES



2" AND 4" COURSED PACIFIC ASHLAR



OCEAN PEARL FULL RANGE ASHLAR



2" AND 4" COURSED PACIFIC ASHLAR

Full Range Ashlar is available in 2", 3" and 4" face heights. Pacific Ashlar is available in 2", 3", 4", 6", 8", 10," and 12" face heights.





FULL RANGE ASHLAR



BLACK PEARL MICRO LEDGE



BLACK PEARL LEDGESTONE



ARBUTUS FIELDSTONE



OCEAN MIST LEDGESTONE



OCEAN PEARL SAWN ASHLAR



OCEAN PEARL SAWN ASHLAR



OCEAN PEARL SAWN ASHLAR

Ocean Pearl Sawn Ashlar is stocked in 3" and 6" face heights, custom sizes are available upon request.

STONE 866.722.2420 | K2STONE.COM



ARBUTUS FIELDSTONE



ARBUTUS FIELDSTONE - TIGHT FIT



ARBUTUS FIELDSTONE - MORTAR JOINT



ARBUTUS FIELDSTONE



TOFINO SKY FIELDSTONE - TIGHT FIT



TOFINO SKY FIELDSTONE - MORTAR JOINT



ARBUTUS / NATURAL BLEND - TIGHT FIT



CARMANAH COBBLE - MORTAR JOINT

### CUSTOM CUTS, FINISHING & POST CAPPING



#### OCEAN PEARL SAWN TOP CAPPING

- Ocean Pearl Slate
- 3, 4, 6, 8" standard sizes
- Sawn top and bottom
- 2" thick
- Flamed front edge
- Available in custom sizes

#### OCEAN PEARL NATURAL TOP CAPPING

- Ocean Pearl Slate
- 3, 4, 6, 8" standard sizes
- Split top
- Thickness varies: 1<sup>3</sup>/<sub>4</sub>" 2<sup>1</sup>/<sub>4</sub>"
- Flamed front edge
- Available in custom sizes

#### NEWCASTLE CAPPING

- Sandstone
- 3, 4, 6, 8" standard sizes
- Sawn top and bottom
- 2" thick
- Flamed front edge
- Available in custom sizes

#### CROWN ISLE CAPPING

- Salt & Pepper Granite
- 3, 4, 6, 8" standard sizes
- Sawn top and bottom
- 2" thick
- Flamed front edge
- Available in custom sizes

All of our capping products are available in Wall Caps, Solid Post Caps, 4 Piece Mitered Post Caps, Wainscot Sills, Window Sills, Stair Treads, Pool Coping & Custom Cut Dimensional Capping.

#### 14 | K2 STONE CAPPING PRODUCTS



OCEAN PEARL SAWN TOP POST CAP



OCEAN PEARL SAWN TOP MITRED POST CAP



OCEAN PEARL SPLIT TOP WAINSCOT SILL



OCEAN PEARL SAWN TOP WAINSCOT SILL



NEWCASTLE MITRED POST CAP



NEWCASTLE WAINSCOT SILL

### TILE, CUSTOM CUT FINISHING & POST CAPPING

### **DIMENSIONAL TILE**

Available in 12"x12", 12"x24" and custom cut sizes. Our slate tile products can be applied on both interior and exterior wall or flooring surfaces. Typical application types include kitchen flooring, kitchen back splashes, bathroom flooring, bathroom showers, interior feature walls, exterior walls, patio hardscapes, pool surrounds, walkways and interior flooring. Quarried and cut within North America, our new Ocean Pearl slate tiles offer a unique luxury finish hand crafted from our signature Ocean Pearl stone.



OCEAN PEARL DIMENSIONAL TILE



OCEAN PEARL DIMENSIONAL TILE



OCEAN PEARL DIMENSIONAL TILE



OCEAN PEARL PIER CAP



OCEAN PEARL CUSTOM CAPPING



OCEAN PEARL CUSTOM CAPPING



OCEAN PEARL POOL CAPPING



OCEAN PEARL SAWN TOP CAPPING



OCEAN PEARL HEARTH AND FIREPLACE TRIM



OCEAN PEARL SAWN TOP CAPPING

### HEARTHS & MANTELS



OCEAN PEARL NATURAL TOP & FRONT HEARTH

### FINISHING OPTIONS


Available in solid slab pieces with a cut, split, natural, flamed, bush hammered, honed, or polished surface. Custom hearths and mantels can be cut from Ocean Pearl Slate, Newcastle Sandstone or Crown Isle Granite, pieces are a minimum of 2" thick, and up to 9' long. Nothing finishes a fireplace like a solid stone hearth!



OCEAN PEARL FLAMED FINISH



OCEAN PEARL NATURALIZED FINISH





OCEAN PEARL FLAMED FRONT HEARTH AND MANTEL



NEWCASTLE NATURALIZED FINISH



CROWN ISLE NATURALIZED FINISH





SAWN FRONT EDGE

866.722.2420 | K2STONE.COM

### LANDSCAPING PRODUCTS

### FLAGSTONE

Ocean Pearl slate flagstone is available in both sawn and split finishes. It can be installed in either a sand or mortar bed, depending on the application and desired appearance. Flagstone makes an excellent ground cover.



OCEAN PEARL SAWN FLAGSTONE



OCEAN PEARL SPLIT FLAGSTONE



OCEAN PEARL COBBLES & DIMENSIONAL TILE



OCEAN PEARL COBBLES

### OCEAN PEARL COBBLES

Available in 8" x 8," 6" x 8" and 4" x 8" dimensions, Ocean Pearl full bed cobbles can be sand-set to recreate an old world look. They are offered in two thicknesses, 2  $\frac{1}{2}$ " for sand-set applications and 1" thick for mortared applications. These are among the most beautiful and durable pavers anywhere.



OCEAN PEARL CUT STAIR TREADS




8" CUT WALLSTONE





FULL RANGE ASHLAR VENEER





#### SEATTLE

T 206.582.0122 TF 877.367.2050

3315 S 116th St #109 Tukwila, WA 98168

#### **USA EAST**

T 406.890.4355 TF 866.722.2420

Rafe Allardyce USA Sales East

#### OREGON

T 971.346.1824 TF 866.722.2420

Spencer Dee Oregon Sales

#### T MIDWEST

T 406.890.4355 TF 866.722.2420

Rafe Allardyce Midwest Sales MONTANA

T 406.890.4355 TF 866.722.2420

30 Conestoga Ct, Kalispell, MT 59901

#### **USA WEST**

T 250.756.8712 TF 866.722.2420

Dave Rinas USA Sales West



#### 866.722.2420 | K2STONE.com

your NATURAL choice